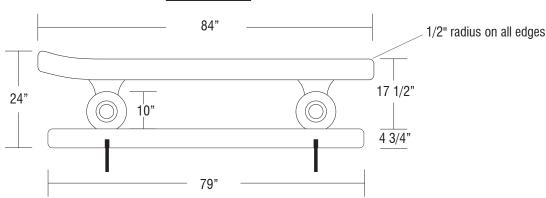
MODEL# 429 - CONCRETE SKATEBOARD BENCH - 84" WITH BASE, 79" x 21" x 4 3/4"

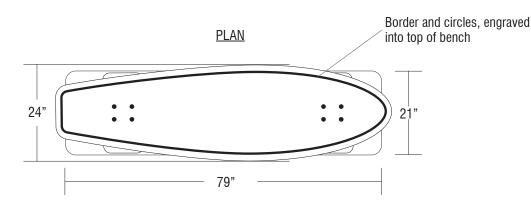
OUTDOOR CREATIONS, INC. CUSTOMER APPROVAL x

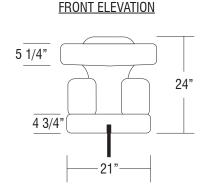
SCALE: 1" = 24"

DRAWN BY: MNC

SIDE ELEVATION







- 1. Concrete mix design to include a mixture of Portland Cement, water, coarse and fine aggregates, pure mineral oxide coloring agents (when applicable) to yield a minimum compressive strength of 5000 psi.
- 3. Product is shall be reinforced with #4 and #5 rebar grid.
 3. Product is cast in 1-piece with no assembly required.
- 4. Hairline cracks may develop over time. These are not
- structural failures, but inherent characteristics of the material
- 5. Air pockets are a common occurrence in precast products. The frequency and size of air pockets are variable and to be expected, especially on vertical surfaces.
- 6. Concrete corners and edges will chip if not handled according to guidelines. Patch kits are available but may or may not blend and can be variable.
- 7. There is a level of care and maintenance associated with your product and is the responsibility of the end user. Choosing the right sealer can help minimize those costs.

BENCH INSTALLATION::

This bench model will have cast in threaded inserts in the bottom of each leg. Bench will be supplied with coilrod for mechanical attachment, as an additional security method.

**Bench requires epoxy applied to cover bottom of entire leg. Epoxy adhesive should be checked periodically to ensure continued

*Threaded inserts in legs for mounting dowels (1 per leg). (2) 3/4" x 8" coilrods provided per bench for mounting.

WEIGHT: 1800 LBS TEXTURE:

COLOR: SEALER:



OUTDOOR **CREATIONS** INC.

2270 Barney Street Anderson, CA 96007 (530) 365-6106 FAX (530) 365-5129